Manual > Create Challan (Post Login)

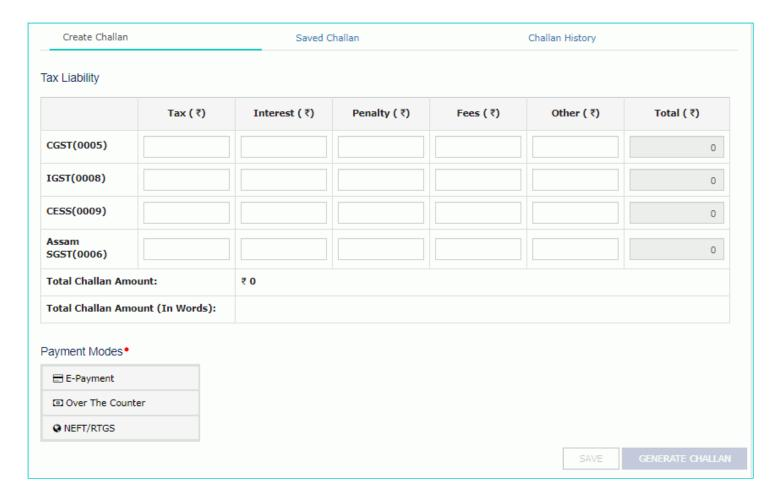
How can I generate a Challan for making payments after logging to the GST Portal?

To generate a Challan for making payments on the GST Portal, post-login, perform the following steps:

- 1. Access the https://www.gst.gov.in/ URL. The GST Home page is displayed.
- 2. Login to the GST Portal with valid credentials.
- 3. Navigate to Services > Payments > Create Challan option.



4. The Create Challan page is displayed.



5. In the **Tax Liability Details grid**, enter the details of payment to be made.

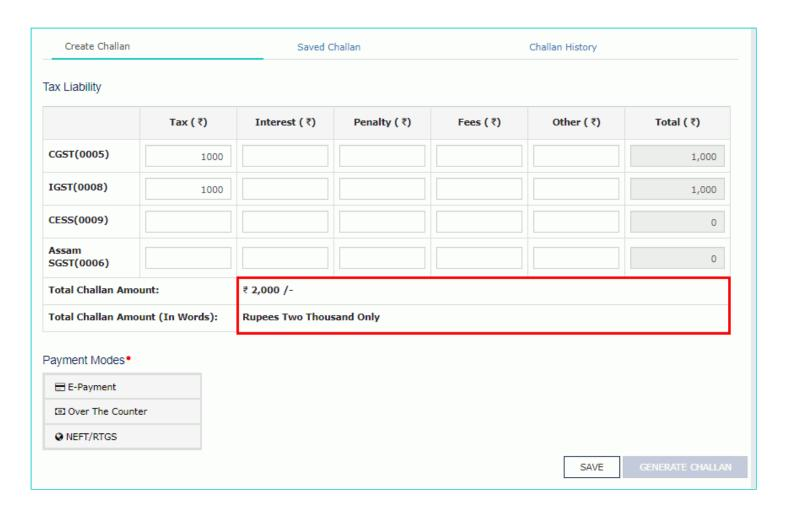
Note:

• You can enter any amount irrespective of your liability which will get updated in your Electronic Cash Ledger which can be utilized later.

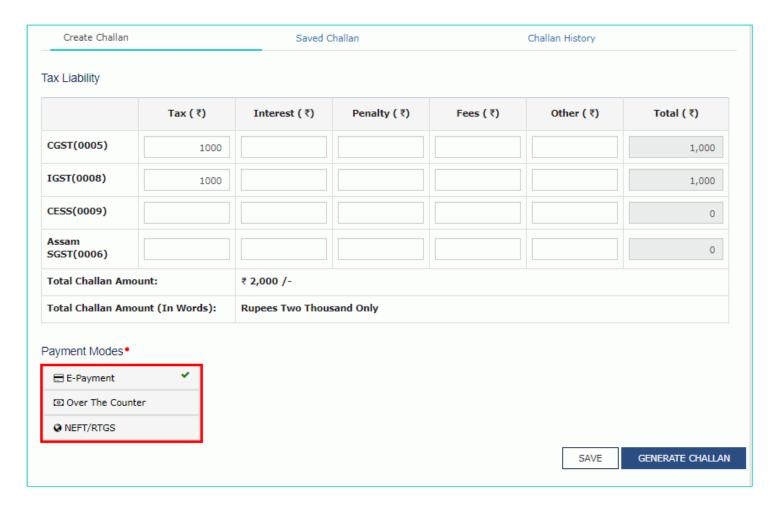
• Amount entered under any Minor head (Tax, Interest, Penalty, Fee and Others) and Major Head (CGST, IGST, SGST/UTGST, Cess) can be utilized only for that liability. Cross-utilization among Major and Minor heads are not possible.

Create Challan		Saved Challan				
ax Liability						
	Tax (₹)	Interest (₹)	Penalty (₹)	Fees (₹)	Other (₹)	Total (₹)
CGST(0005)						0
GST(0008)						0
CESS(0009)						0
Assam SGST(0006)						0
Total Challan Amour	nt:	₹ 0				
Total Challan Amour	nt (In Words):					
ayment Modes•						
① Over The Counter						
					SAVE	GENERATE CHALLAN

6. The **Total Challan Amount** field and **Total Challan Amount (In words)** fields are auto-populated with total amount of payment to be made.



7. In the **Payment Modes** option, select the appropriate choice.



8 (a). In case of E-Payment

i. To generate the Challan, click the **GENERATE CHALLAN** button.



8 (b). In case of Over the Counter

- i. Select the Name of Bank where cash or instrument is proposed to be deposited.
- ii. Select the mode of deposit as Cash/ Cheque/ Demand Draft.
- iii. To generate the Challan, click the **GENERATE CHALLAN** button.

E-Payment	ALLAHABAD BANK	ANDHRA BANK			
Over The Counter ✓	AXIS BANK	BANK OF BARODA			
	BANK OF INDIA	BANK OF MAHARASHTRA			
	CANARA BANK	CENTRAL BANK OF INDIA			
	CORPORATION BANK	DENA BANK			
	HDFC BANK	ICICI BANK LTD			
	O IDBI BANK	INDIAN BANK			
	INDIAN OVERSEAS BANK	JAMMU AND KASHMIR BANK LIMITED PUNJAB AND SIND BANK			
	ORIENTAL BANK OF COMMERCE				
	PUNJAB NATIONAL BANK	STATE BANK OF INDIA			
	SYNDICATE BANK	UCO BANK			
	UNION BANK OF INDIA	UNITED BANK OF INDIA			
	VIJAYA BANK				
	Cash (Cheque Demand Draft				

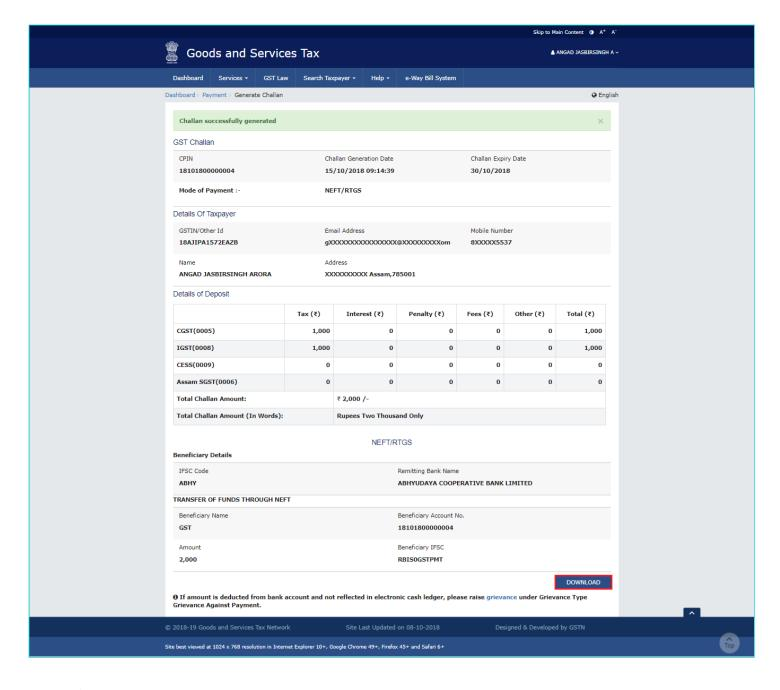
8 (c). In case of NEFT/RTGS

- i. Select the Name of Remitting Bank.
- ii. To generate the Challan, click the **GENERATE CHALLAN** button.



Note:

- You can click the SAVE button to save the challan and retrieve it later for editing.
- When you click the **SAVE** button, a unique reference number gets generated to track the saved challans. At any point of time only 10 challans can be saved.
- In case you have saved a Challan, you can retrieve it from Services > Payments > Saved Challans option.
- 9. The Challan is generated.
- 10. You can also download the GST Challan by clicking the **DOWNLOAD** button.



11. The Challan is downloaded.

			(See Rul	6 Payment Cha le 87(2)) goods and serv					
CPIN: 1810180	0000004	Chal 09:1		Generated on: 15/10/2018 Expiry Date: 30/10/2018					
			Details of	Taxpayer					
				XXXXXXXXXXXXX@XXXXXXXXom					
Name(Legal): / ARORA	ANGAD JASBIF	RSINGH	Address : XXX	XXXXXXX Assa	•				
		Detai	ls of Deposit	(All Amount in	1 Rs.)				
Government	Major Head	Minor Head							
		Tax	Interest	Penalty	Fee	Others	Total		
Government Of India	CGST(0005)	1000				-	1000		
	IGST(0008)	1000				-	1000		
	CESS(0009)	-				-			
	Sub-Total	2000	0	0	0	0	2000		
Assam	SGST(0006)					-			
Total Amount	1						2000		
Total Amount (in words)			Rupees Two Thousand Only						
			Mode of	Payment					
E-Payment	0ver the	Counter(OTC)	✓ NEFT / R	TGS					
			NEFT	/RTGS					
Remitting Bank				ABHYUDAYA COOPERATIVE BANK LIMITED					
Beneficiary Name				GST					
Beneficiary Account Number (CPIN)				1810180000004					
Name of beneficiary bank				Reserve Bank of India					
Beneficiary Bank's Indian Financial System Code (IFSC)			1	RBISOGSTPMT					
Code (IFSC)		Amount							